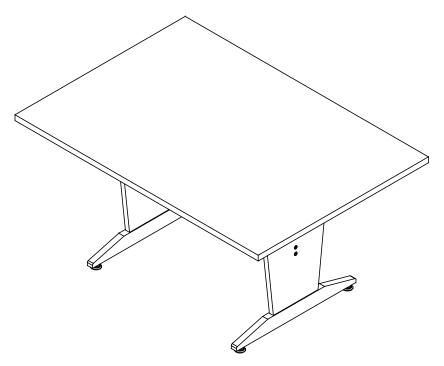
IN HOUSE ASSEMBLY TEMPLATE

PLANNING TABLES

PT-60, PT-61, & PT-62 SERIES ASSEMBLY INSTRUCTIONS



NOTE:

- 1. MODEL VIEWS MAY NOT REPRESENT EXACT MODEL PURCHASED
- 2. PT-62 = PLAIN, PT-61 = BOOK COMPARTMENTS, PT-60 = TOTE TRAYS

DWN BY:	EMK	DWN DATE:	10/23/14
APR BY:		DATE APR:	
APR BY:		DATE APR:	

UNLESS OTHERWISE SPECIFIED DIMENSION ARE IN INCHES CABINET SQUARENESS ± .0625 FRACTIONAL VALUES ± 1/32" - ALL VALUES ± OVERALL -

DIVERSIFIED
THE STATE OF THE S

300 South Krueger Street Suring, WI 54174 diversifiedwoodcrafts.com

PLANNING TABLES
ASSEMBLY INSTRUCTIONS

PT-60 SERIES

PROPERTY OF . IT MAY NOT WITHOUT

SCALE: SHEET: REVISION:

NTS 1 OF 4 REV A

A CREATED ASSEMBLY INSTRUCTIONS 10/23/14 EMK - THIS DRAWING IS THE SOLE PROPERTY OF REV. DESCRIPTION DATE NAME ECN NO. BE ALTERED OR CHANGED WITHOUT PERMISSION.

IN HOUSE ASSEMBLY TEMPLATE

TOOLS REQUIRED

4MM ALLEN WRENCH

ASSEMBLY COMPONENTS				
ITEMS INCLUDED	PART#	PART DESCRIPTION	QTY	
TOP	VARIES	TOP - 60" W X 42" D - STYLE VARIES	1	
HARDWARE BAG	15-0069	PT HARDWARE BAG - INCLUDES (4) LEG LEVELERS, (11) SCREWS FOR TOP, AND (1) HEX KEY	1	
LEG PANEL ASSEMBLY	VARIES	LEG,PANEL,PED,ASSY-HEIGHT VARIES WITH TABLE STYLE	2	
STRETCHER	227927	STRETCHERS,LEG,34.50 TABLE, MPL - UPPER	1	
STRETCHER	228501	STRETCHERS,LEG,MPL,1.00X2.50X34.50 - LOWER	1	
CONFIRMATS - STRETCHERS	237959	SCREW,7MMX70MM,CONN,ALLENHEAD, BLACK	8	
BOOK RAIL	N/A	BOOK RAIL - 1.00" THK X 1.25" W X 36.50" L	2	
ASTRAGAL	205587-P	ASTRAGAL, WH HARD MPL .25 X .88	2.875	
COMPARTMENT BOTTOM	N/A	COMPARTMENT BOTTOM - 0.25" THK X 23.375" W X 34.50" L	1	
SCREWS - COMP BOTTOM, ASTRAGAL, AND BOOK RAILS	100597	SCREW,#8X1.5 QUAD ROUND WASHER	9	
CENTER TOTE RAIL	228755	RAIL,CENTER,TOTE,SLIDE 1.25X2.00X15.938	2	
OUTER TOTE RAIL	** 228760 RAIL,OUTER,TOTE,SLIDE 1.25X1.25X		4	
SCREWS - TOTE RAILS	AILS** 100641 SCREW,#8X1¾" QUAD RD WASHER HD 18		18	
TOTE TRAY	**TOTE TRAY** 100135 TOTE TRAY, T-188		4	

NOTE:

- 1. TOP STYLES = MAPLE (M), NATURAL BIRCH P.LAM (PNB), OR ALMOND P.LAM (P).
- 2. LEG PANEL ASSEMBLY HEIGHT VARIES STANDARD HEIGHT (30"H) OR ELEMENTARY HEIGHT (26"H).
- 3. *XX* INDICATES PARTS ONLY FOR PT-61 SERIES.
- 4. **XX** INDICATES PARTS ONLY FOR PT-60 SERIES.

DWN BY:	EMK	DWN DATE:	10/23/14
APR BY:		DATE APR:	
APR BY:		DATE APR:	

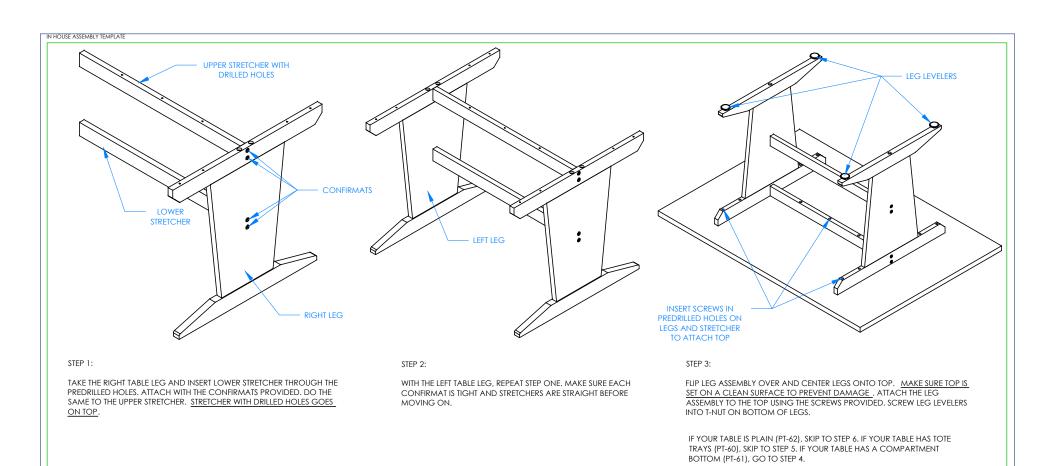
UNLESS OTHERWISE SPECIFIED DIMENSION ARE IN INCHES CABINET SQUARENESS ± .0625 FRACTIONAL VALUES ± 1/32" - ALL VALUES ± OVERALL - DIVERSIFIED)

300 South Krueger Street Suring, WI 54174 diversifiedwoodcrafts.com

PLANNING TABLES
TOOLS AND ASSEMBLY COMPONENTS

DRAWING NUMBER: SCALE: SHEET: REVISION:
PT-60 SERIES NTS 2 OF 4 REV A

Α	CREATED ASSEMBLY INSTRUCTIONS	10/23/14	EMK	-	THIS DRAWING IS THE SOLE PROPERTY O
REV. DESCRIPTION		DATE	NAME	ECN NO.	DIVERSIFIED WOOD CRAFTS, IT MAY NOT BE ALTERED OR CHANGED WITHOUT
	REVISION LEVEL	PERMISSION			



CREATED ASSEMBLY INSTRUCTIONS

DATE

REVISION LEVEL

DESCRIPTION

1.

NOTE:

EMK DATE: 10/23/14

UNLESS OTHERWISE SPECIFIED DIMENSION ARE IN INCHES CABINET SQUARENESS ± .0625 FRACTIONAL VALUES ± 1/32" - ALL VALUES ± OVERALL -

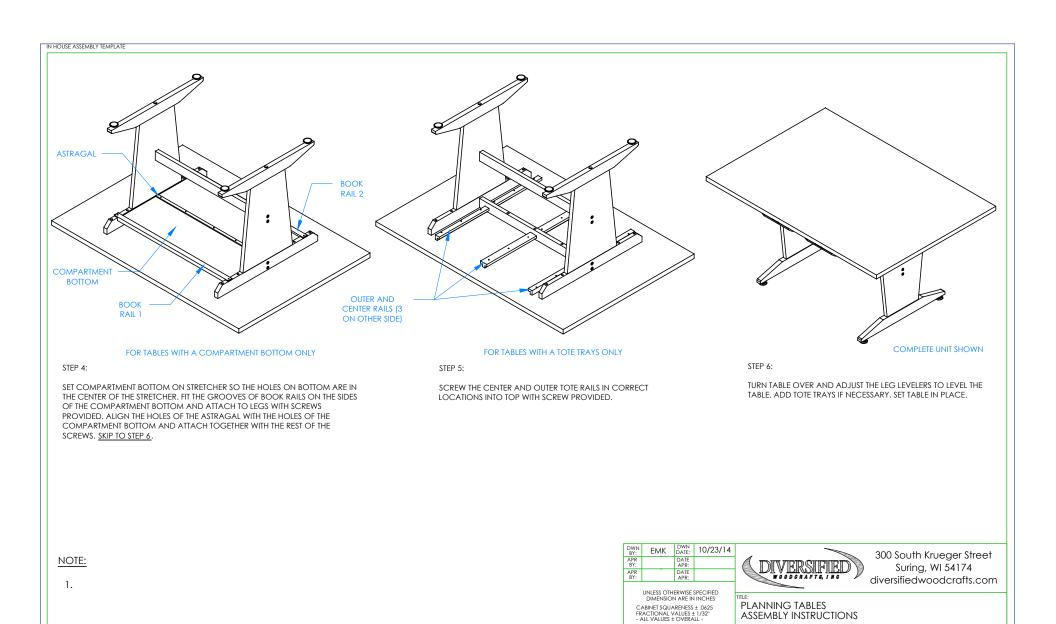
IVERSIFIED

300 South Krueger Street Suring, WI 54174 diversifiedwoodcrafts.com

THIS DRAWING IS THE SOLE PROPERTY OF DIVERSIFIED WOOD CRAFTS, IT MAY NOT 10/23/14 EMK NAME ECN NO. BE ALTERED OR CHANGED WITHOUT PERMISSION

PLANNING TABLES ASSEMBLY INSTRUCTIONS

DRAWING NUMBER: SCALE: SHEET: REVISION: PT-60 SERIES 3 OF 4 REV A NTS



10/23/14 EMK

NAME ECN NO.

DATE

REVISION LEVEL

THIS DRAWING IS THE SOLE PROPERTY OF DIVERSIFIED WOOD CRAFTS. IT MAY NOT

BE ALTERED OR CHANGED WITHOUT PERMISSION

DRAWING NUMBER:

PT-60 SERIES

SCALE:

NTS

SHEET:

REVISION:

4 OF 4 REV A

CREATED ASSEMBLY INSTRUCTIONS

DESCRIPTION