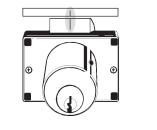
## **Installation Instructions**

## 998

## **Typical Installation**

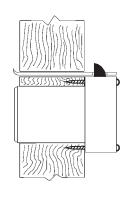
## IMPORTANT note for lock installation:

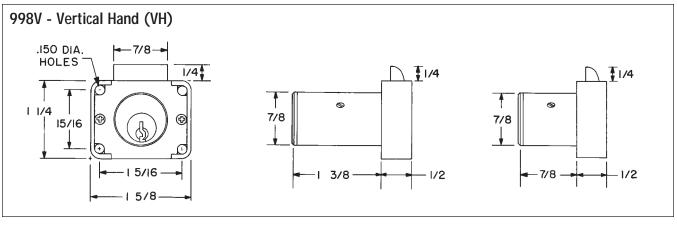
Be sure and position barrel/cylinder and bolt for desired handing *before* drilling hole for lock. The position of the barrel/ cylinder relative to the lock body is different for each or the four available handings. It is critical to configure the lock for the correct handing before starting installation.

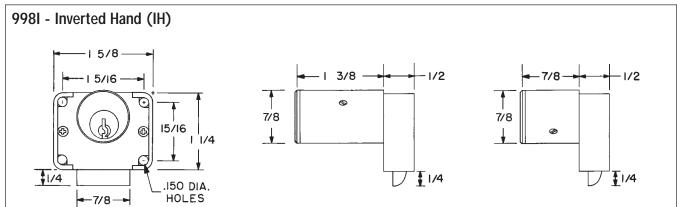




Strike installation: Line up center mark on latch with center mark on strike for correct strike placement.







Title Installation instructions for 998 series cabinet drawer lock					OLYMPUS
Series	Barrel Length	Bolt type	Mounting	Revision Date	LOCK, INC.
998	7/8" or 1-3/8"	Latch	Surface	06/2004	