

## **Standard Recessed Mounted 4C Horizontal Mailbox Configurations**

1 e -

e 🗆

•



DOUBLE COLUMN WIDTH: 31-1/8" W SINGLE COLUMN WIDTH: 17" W MAILBOX DOOR SIZES: MB1 - 12-3/4" W x 3-1/4" H

MB2 - 12-3/4" W x 6-3/4" H

MB3 - 12-3/4" W x 10-1/4" H

MB4 - 12-3/4" W x 13-3/4" H

PARCEL LOCKER DOOR SIZES:

PL3 - 12-3/4" W x 10-1/4" H

PL4 - 12-3/4" W x 13-3/4" H

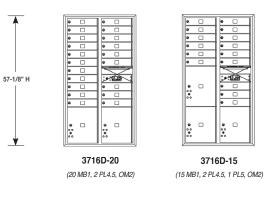
PL4.5 - 12-3/4" W x 15-1/2" H

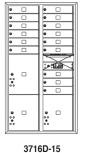
PL5 - 12-3/4" W x 17-1/4" H

PL6 - 12-3/4" W x 20-3/4" H

(Revised 3/3/2023)

**MAXIMUM HEIGHT UNITS - STANDARD HEIGHT** 







3716D-10

•

•

• 

(10 MB1, 2 PL4.5, 2 PL5, OM2) (2 PL4.5, 2 PL5, 2 PL6)

3716D-6P

@ ... \*...

• 

....

•

•


3716D-8P

(2 PL3, 4 PL4, 2 PL4.5)



3716D-291 (29 MB1, OM1.5)





COMPARTMENT (OM2)

OUTGOING MAIL



Note: Units (excluding stand-alone parcel lockers) include a two (2) door high compartment for outgoing mail collection. The OM3 adds a fixed panel door directly below the OM2, but does not add extra capacity for mail collection.



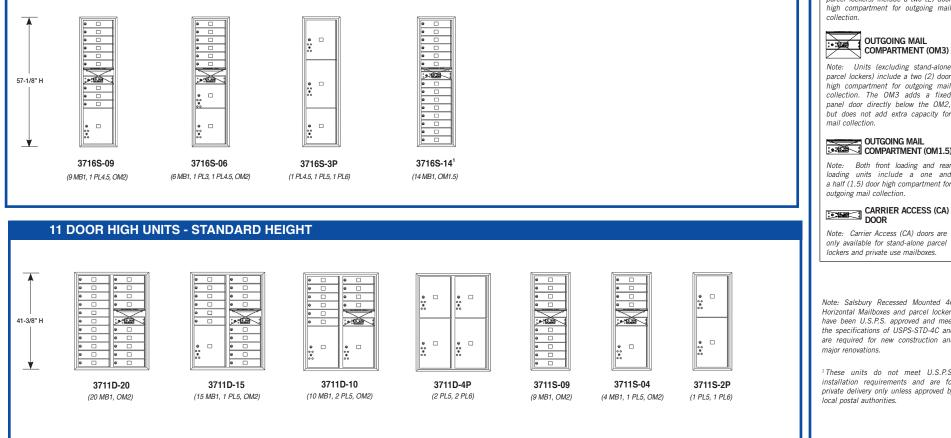
Note: Both front loading and rear loading units include a one and a half (1.5) door high compartment for outgoing mail collection.

CARRIER ACCESS (CA)

only available for stand-alone parcel lockers and private use mailboxes.

Note: Salsbury Recessed Mounted 4C Horizontal Mailboxes and parcel lockers have been U.S.P.S. approved and meet the specifications of USPS-STD-4C and are required for new construction and

<sup>1</sup>These units do not meet U.S.P.S. installation requirements and are for private delivery only unless approved by



Salsbury Industries • 18300 Central Avenue, Carson, CA 90746-4008 • Phone: (800) 624-5269 • Fax: (800) 624-5299 • email: engineering@mailboxes.com

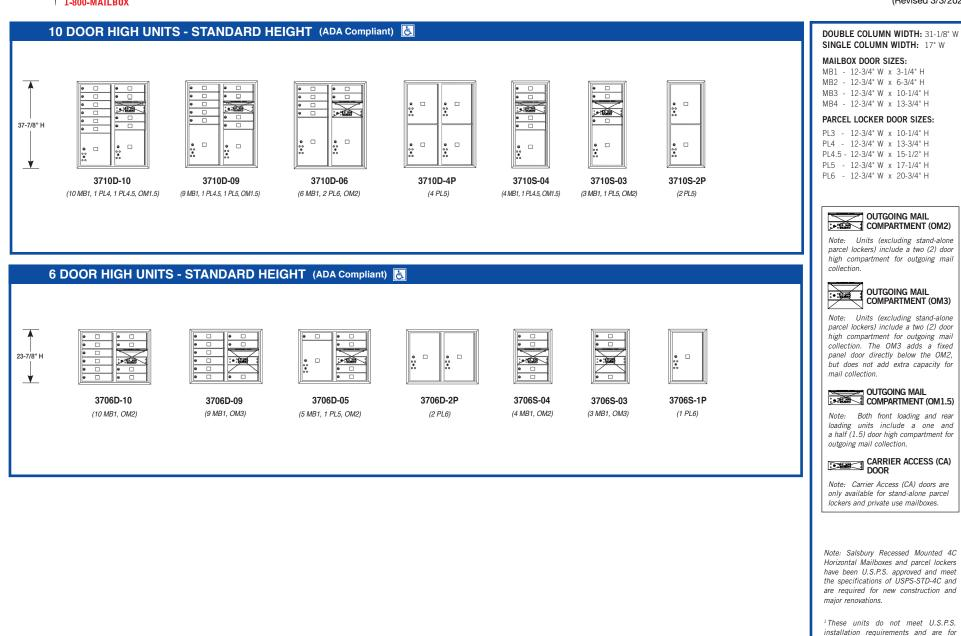
Copyright © 2023 Salsbury Industries. All rights reserved.



## **Standard Recessed Mounted 4C Horizontal Mailbox Configurations**



(Revised 3/3/2023)



private delivery only unless approved by

local postal authorities.