CLUSTER BOX UNITS (CBU's) INSTALLATION MANUAL

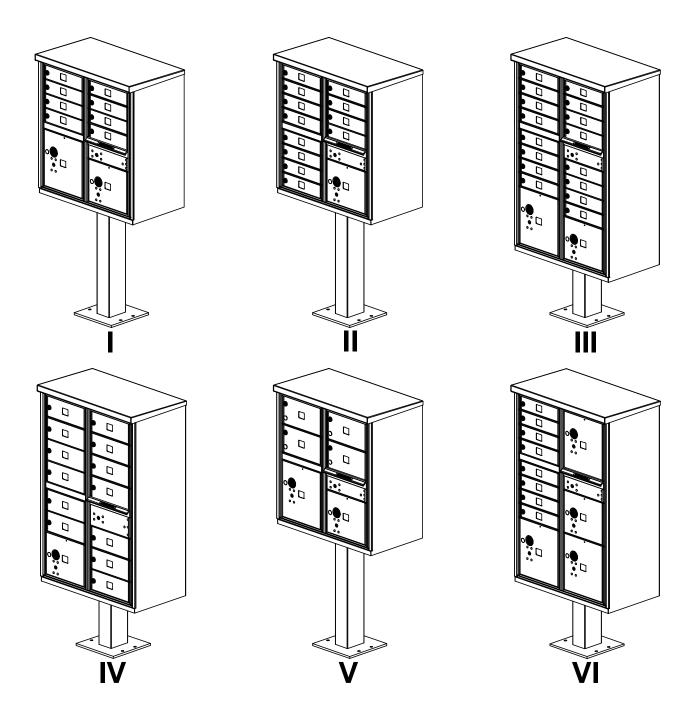
"F" SPECIFICATIONS

TYPE		II	Ш	IV	V	VI
MODEL	3308	3312	3316	3313	3305	3306

TABLE OF CONTENTS

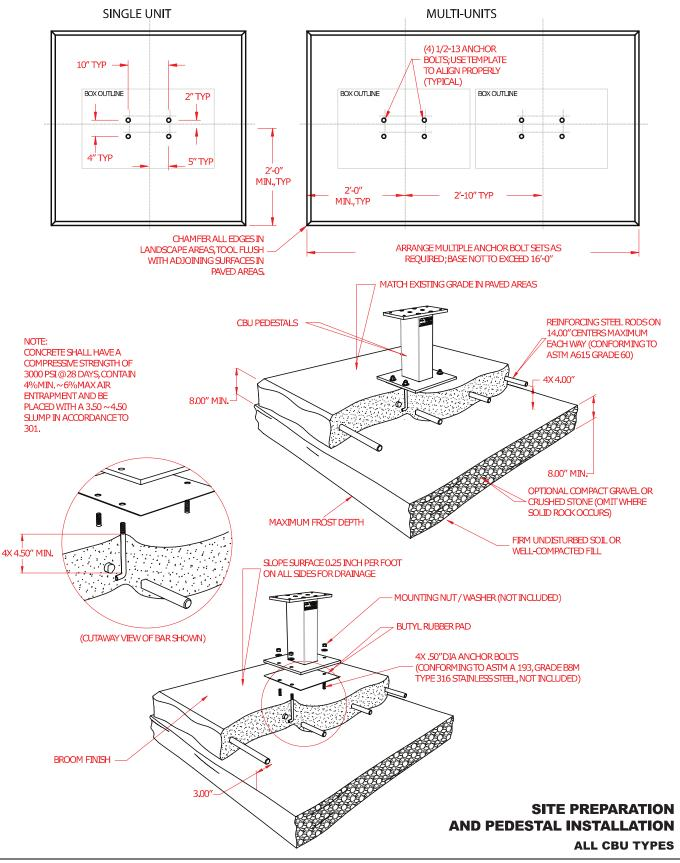
DESCRIPTION	PAGE
CBU INFORMATION	2
SITE PREPARATION AND PEDESTAL INSTALLATION	3
SECURITY TOOL REQUIREMENTS	4
INSTALLATION OF AN ARROW LOCK	5
PARCEL ARROW LOCK INSTALLATION	7
PEDESTAL TO CBU INSTALLATION	9

SALSBURY INDUSTRIES



	TYPE I	TYPE II	TYPE III	TYPE IV	TYPE V	TYPE VI
QTY OF TENANT COMPARTMENTS	8	12	16	13	4	8
QTY OF PARCEL COMPARTMENTS	2	1	2	1	2	4
PARCEL COMPARTMENT HEIGHT	10", 13"	10"	10", 13"	10"	10", 13"	10", 13" (3X)

SALSBURY INDUSTRIES 18300 Central Avenue, Carson, CA 90746-4008 Phone: 1-800-624-5269 Int'l Phone: 323-846-6700 Fax: 1-800-624-5299 Int'l Fax: 323-846-6800 www.mailboxes.com engineering@mailboxes.com



IMPORTANT NOTICE FOR USPS INSTALLERS ALL CBU TYPES

INSTALLER MUST ORDER McGARD SCREW DRIVER (USPS – MAIL EQUIPMENT SHOP PART NUMBER 110050) TO INSTALL AND SERVICE THE PARCEL ARROW LOCK COVER

IF THE

McGARD SCREW DRIVER MES NO. 110050

NEEDS TO BE ORDERED CONTACT YOUR LOCAL POSTAL AUTHORITY OR VISIT WWW.USPS.COM

NOTE: SALSBURY INDUSTRIES DOES NOT PROVIDE OR SELL THE MCGARD SCREWDRIVER



NOTE:

FOR USPS APPLICATIONS:

1) ARROW LOCK IS INSTALLED BY US POSTAL SERVICE PERSONNEL ONLY. CONTACT YOUR LOCAL POST OFFICE TO ARRANGE INSTALLATION OF ARROW LOCK AND PLACE UNIT INTO SERVICE.

FOR NON-USPS APPLICATIONS:

- 1) PLEASE DISREGARD INSTRUCTIONS RELATED TO ARROW LOCK THROUGHOUT THIS MANUAL.
- 2) MASTER ACCESS DOOR AND PARCEL DOOR PRIVATE LOCK MECHANISMS WILL BE INSTALLED AT FACTORY UNLESS OTHERWISE SPECIFIED BY CUSTOMER.
- 3) MCGARD FASTENERS AND SCREWDRIVER NOT NECESSARY FOR NON-USPS (PRIVATE DELIVERY) APPLICATIONS.

SALSBURY INDUSTRIES

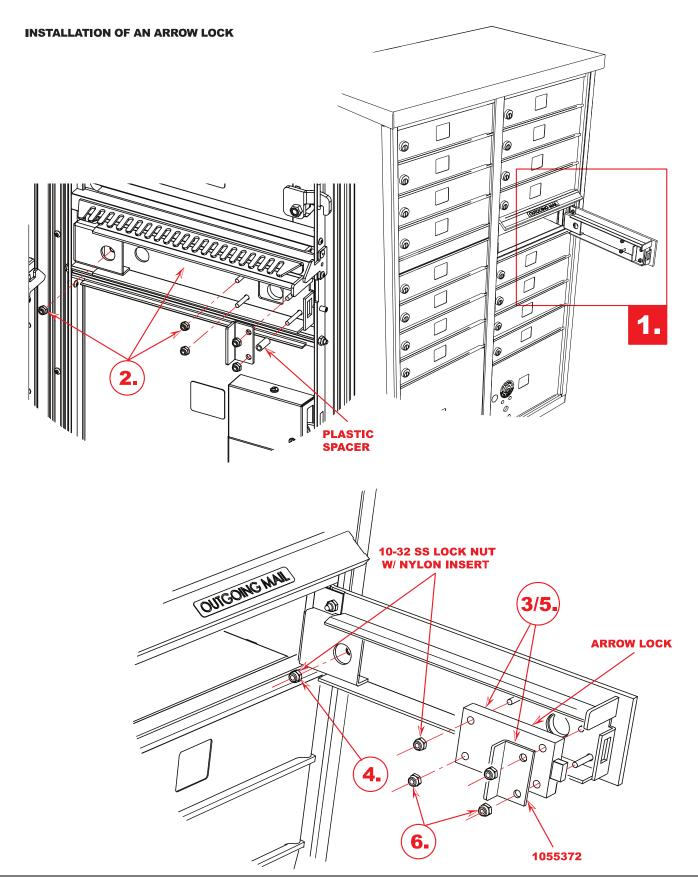
18300 Central Avenue, Carson, CA 90746-4008
Phone: 1-800-624-5269 Int'l Phone: 323-846-6700
Fax: 1-800-624-5299 Int'l Fax: 323-846-6800
www.mailboxes.com engineering@mailboxes.com

INSTALLATION OF AN ARROW LOCK ALL CBU TYPES

- OPEN ARROW LOCK DOOR.
- REMOVE FIVE (5) 10-32 STAINLESS STEEL LOCK NUTS W/ NYLON INSERT, AS WELL AS 1055372 LOCK SUPPORT PLATE (DISPOSE OF PLASTIC SHIPPING SPACER.)
- **3** PLACE ARROW LOCK INTO 1055290 ARROW LOCK SECURITY BRACKET AND POSITION ON DOOR.
- REPLACE ONE (1) 86091 10-32 STAINLESS STEEL LOCK NUT W/ NYLON INSERT IN THE REAR POSITION TO SECURE ARROW LOCK SECURITY BRACKET.
- 5 INSTALL 1055372 LOCK SUPPORT PLATE AS SHOWN.
- 6 REPLACE FOUR (4) 10-32 STAINLESS STEEL LOCK NUTS W/ NYLON INSERT. TORQUE TO 25 TO 30 INCH-POUNDS.

	PART#	DESCRIPTION
	129155	10-32 STAINLESS STEEL LOCK NUT
		W/ NYLON INSERT
REQUIRED TOOLS	1055372	LOCK SUPPORT PLATE
3/8" SOCKET WRENCH		ARROW LOCK
	1055290	ARROW LOCK SECURITY BRACKET

SALSBURY INDUSTRIES



PARCEL ARROW LOCK INSTALLATION ALL CBU TYPES

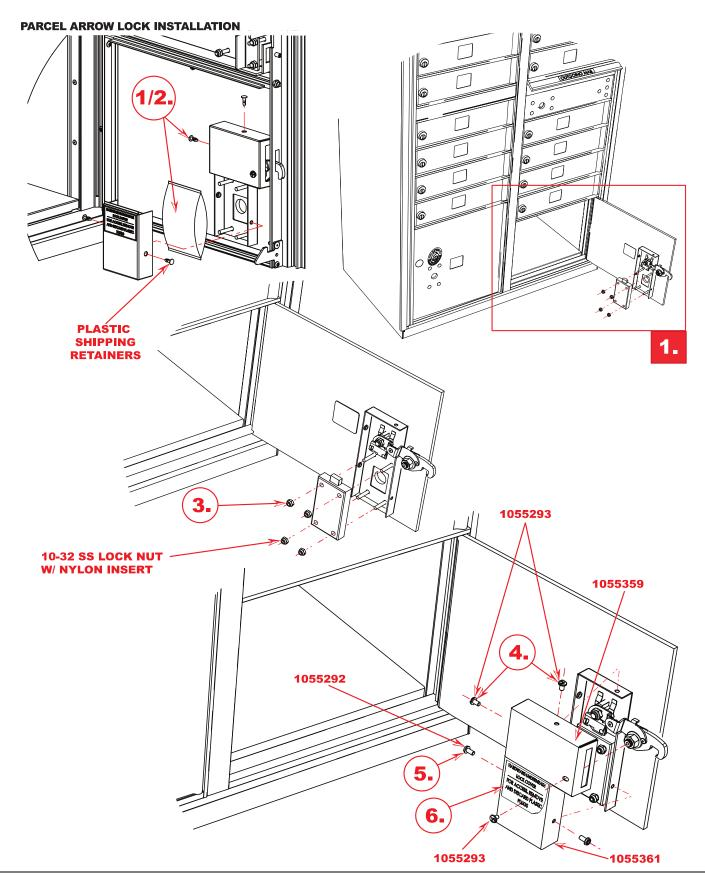
- OPEN PARCEL DOOR, REMOVE AND DISCARD FOUR (4) PLASTIC SHIPPING RETAINERS (TWO ON LATCHING ASSEMBLY COVER AND TWO ON ARROW LOCK COVER).
- 2 REMOVE PLASTIC BAG OF FASTENERS
 (IT CONTAINS ALL FASTENERS
 NECESSARY TO INSTALL POSTAL LOCK
 ON ONE PARCEL DOOR).
- 3 INSTALL ARROW LOCK AS SHOWN AND SECURE WITH FOUR (4) 10-32 STAINLESS STEEL LOCK NUTS W/ NYLON INSERT. TORQUE 25 TO 30 INCH-POUNDS.
- INSTALL 1055359 LATCHING ASSEMBLY COVER USING THREE (3) 1055293 10-32 x .375 UNF-2A 18-8 SS PASSIVATED 1-WAY TAMPER PROOF FASTENERS.
- 5 INSTALL 1055361 ARROW LOCK COVER USING TWO (2) 1055292 10-32 x .312 UNF-2A 18-8 SS PASSIVATED MCGARD FASTENERS.
- REMOVE LABEL FROM COVER.

	1055292	10-32 X .312 UNF-2A 18-8 SS
		PASSIVATED MCGARD FASTENER
	1055293	10-32 X .312 UNF-2A 18-8 SS
		PASSIVATED 1-WAY TAMPER PROOF
REQUIRED TOOLS	129155	10-32 STAINLESS STEEL LOCK NUT
FLAT SCREWDRIVER		W/ NYLON INSERT
USPS PROPRIETARY MCGARD TOOL	1055359	LATCHING ASSEMBLY COVER
3/8" SOCKET WRENCH	1055361	ARROW LOCK COVER
PLIERS		ARROW LOCK

PART#

DESCRIPTION

SALSBURY INDUSTRIES



PEDESTAL TO CBU INSTALLATION ALL CBU TYPES

- OPEN MASTER LOADING DOORS.
- **2** REMOVE LEFT AND RIGHT SIDE 1055344 FLOATING SHELVES, EXPOSING MOUNTING HOLES.
- **?** PLACE UNIT ON PEDESTAL.
- FROM UNDERNEATH UNIT, INSERT FOUR
 (4) 3/8-16 x 1.25 STAINLESS STEEL
 CARRIAGE BOLTS UPWARD.
- FROM INSIDE LOWEST COMPARTMENTS, ADD FOUR (4) 3/8" X .688 OD STAINLESS STEEL LOCK WASHERS AND TIGHTEN FOUR (4) 3/8-16 STAINLESS STEEL PASSIVATED HEX NUTS. TORQUE TO 22 FOOT-POUNDS.
- REPLACE LEFT AND RIGHT SIDE 1055344 FLOATING SHELVES.

	PARI#	DESCRIPTION
	3632SS12	3/8-16 STAINLESS STEEL PASSIV-
		ATED HEX NUT
	74437	3/8-16 X 1.25 STAINLESS STEEL
		CARRIAGE BOLT
	1055344	FLOATING SHELF
	1055280-2	PEDESTAL FOR TYPE I, II, V
	1055280-1	PEDESTAL FOR TYPE III, IV, VI
	903168SS12	3/8-16 X .688 OD STAINLESS
1		STEEL LOCK WASHER

REQUIRED TOOLS
9/16" SOCKET WRENCH

SALSBURY INDUSTRIES

