9' & 12' SHUFFLEBOARD TABLE - NG1205 - NG1214 Spec Sheet

ALL measurements are common except as listed below.

ltem No.	Measurements			Finish	UPC Code
	Х	Y	Ζ		
NG1205	108″	67.5″	20.25″	Walnut	672875902248
NG1210	108″	67.5″	20.25″	Dk. Cherry	672875902293
NG1212	144″	83.5″	30.25"	Walnut	672875902323
NG1214	144″	83.5″	30.25″	Dk. Cherry	672875902378

Play surface is min. 1.375" thick solid finger jointed hardwood butcher block finished in a smooth gloss polyurethane w/poly-sealed underside. All tables are 15" W x 98" L (9') and 134" L (12') χ

Side and End Aprons are 5.75" W x 1" MDF with PVC laminate (Walnut or Dk. Cherry) and capped with matte black ABS



Leg Cabinets covered, inside and out, with PVC laminate (walnut or dk. cherry). Door has two 1.5" Antique Bronze cabinet hinges w/ magnet closer



Play surface must be smooth and level with NO dips over 1/32" in depth and NO visible filler (see photo above).

6.5" dia. Antique Bronze ABS Leg Levelers w/ rubber bottoms

5.75"

base, all MDF

22" x 23.75" x 5.75" Leg Cabinets have 1.125" sides with rounded corners, 5/8" top and shelf, 1/8" back, 3/8" door, and 2.625" v



2.75" deep gutters are covered, bottom and sides, with grey, synthetic fiber, ribbed carpeting.

Finish Color Sample



Corners are 1" plywood with PVC laminate (Walnut or Dk. Cherry) and capped with gloss black ABS

Accessories:

31″

25.25"

Includes four 2" dia. red pucks, four 2" dia. blue pucks, 1 table brush and 1 can of wax

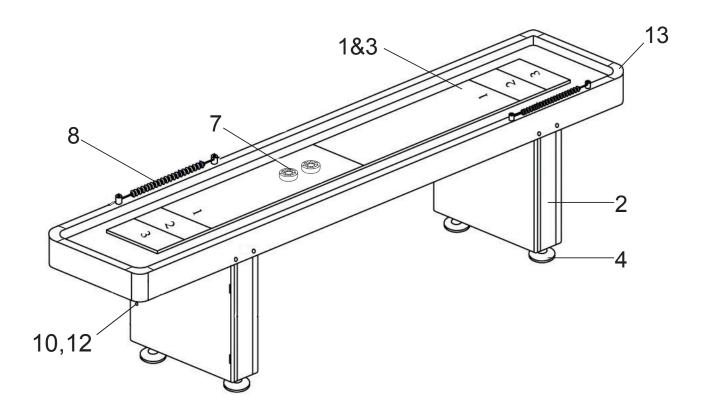
Underside and support braces are 7/8" MDF with glued and screwed blocking

All structural components to be CARB certified MDF



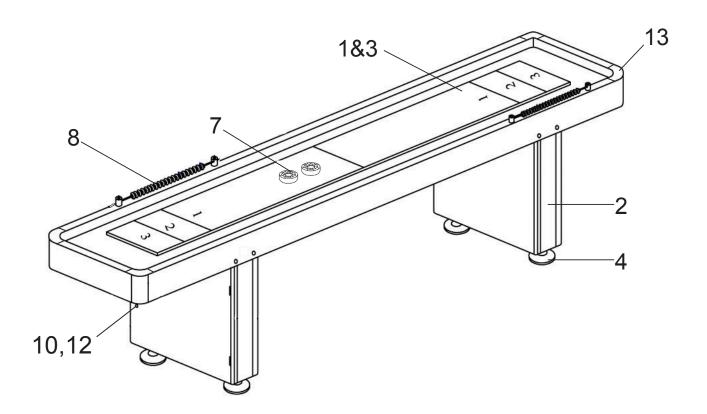
Securely fastened high quality black anodized steel Climate Adjusters, 13.5" x .75" square with 1/4" bolts and oversize washers. 3 on 9' & 4 on 12' tables

9' WALNUT SHUFFLEBOARD TABLE - NG1205 Spec Sheet



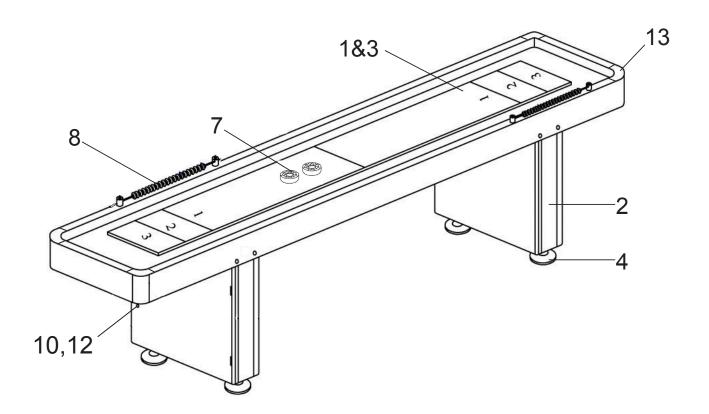
PARTS						
#1&3 NGP2611 108" x 24" x 5.75" 1" MDF	#2 NGP2612 22" x 23.75" x 5.75" 5/8" MDF	#4 NGP2603 6.5" Dia. x 3" ABS/Steel/Rubber	#7 NGP2606 2" Dia. x .75", 9.5 oz. Polished Steel/ABS	#7 NGP2607 2" Dia. x .75", 9.5 oz. Polished Steel/ABS	#8 NGP2615 15" x .875" x 1.5" Wood/Steel	#10&12 NGP2616 .875″ Dia. x .875″ Wood x4
x1 TABLE BODY AND PLAYFIELD 9'	LEG PIECE	x4 LEG LEVELER	RED PUCK	BLUE PUCK	e-000000000000000000000000000000000000	SCREW CAP & DOOR HANDLE
#13 NGP2620 3.5" x 3.5" x 1.5" ABS Plastic	HARDWARE PACK - NG2604 (sealed in individual numbered poly bags and then bagged as set)					
		# 5 x12	# 6 x12	# 9 x4	# 11 x1	ADDITIONAL EQUIPMENT REQUIRED:
PLASTIC CORNER CAP			0	A	Z	
		2-1/4" BOLT	FLAT WASHER	1-1/2" SCREW	WRENCH	PHILLIPS HEAD SCREWDRIVER

9' DK. CHERRY SHUFFLEBOARD TABLE - NG1210 Spec Sheet



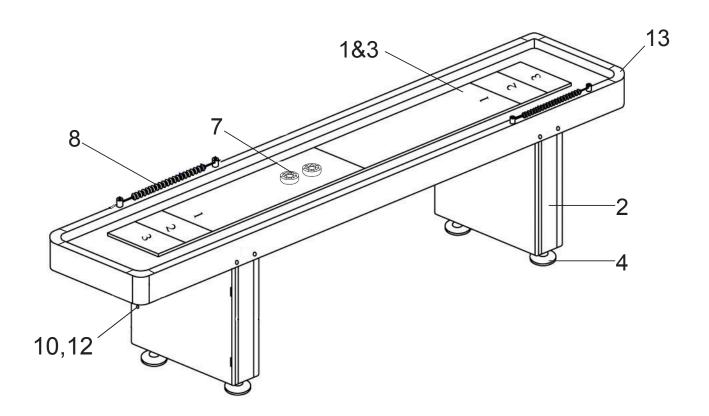
PARTS							
#1&3 NGP2601 108" x 24" x 5.75" 1" MDF	#2 NGP2602 22" x 23.75" x 5.75" 5/8" MDF	#4 NGP2603 6.5" Dia. x 3" ABS/Steel/Rubber		#7 NGP2607 2" Dia. x .75", 9.5 oz. Polished Steel/ABS	# 8 NGP2608 15" x .875" x 1.5" Wood/Steel	# 10&12 NGP2610 .875" Dia. x .875" Wood	
x1 TABLE BODY	↓ x2	€	۳ ۲4	۳ الم	e-mananana *	x4 x2 SCREW CAP &	
AND PLAYFIELD 9'	LEG PIECE	LEG LEVELER	RED PUCK	BLUE PUCK	MANUAL SCORER	DOOR HANDLE	
#13 NGP2620 3.5" x 3.5" x 1.5" ABS Plastic		HARDWARE PACK - NG2604 (sealed in individual numbered poly bags and then bagged as set)					
		# 5 x12	# 6 x12	# 9 x4	# 11 x1	ADDITIONAL EQUIPMENT REQUIRED:	
X4 PLASTIC CORNER CAP			0	Q	Z	ALQUIRED.	
		2-1/4" BOLT	FLAT WASHER	1-1/2" SCREW	WRENCH	PHILLIPS HEAD SCREWDRIVER	

12' WALNUT SHUFFLEBOARD TABLE - NG1212 Spec Sheet



PARTS							
#1&3 NGP2613 144" x 24" x 5.75" 1" MDF	#2 NGP2612 22" x 23.75" x 5.75" 5/8" MDF	#4 NGP2603 6.5" Dia. x 3" ABS/Steel/Rubber	#7 NGP2606 2" Dia. x .75", 9.5 oz. Polished Steel/ABS		#8 NGP2615 15" x .875" x 1.5" Wood/Steel	#10&12 NGP2616 .875" Dia. x .875" Wood	
x1 TABLE BODY	↓ ↓ x2	€	۳ ها	۳ الم	e-munummune X2	x4 x2	
AND PLAYFIELD12'	LEG PIECE	LEG LEVELER	RED PUCK	BLUE PUCK	MANUAL SCORER		
#13 NGP2620 3.5" x 3.5" x 1.5" ABS Plastic		HARDWARE PACK - NG2604 (sealed in individual numbered poly bags and then bagged as set)					
		# 5 x12	#6 x12	# 9 x4	# 11 x1	ADDITIONAL EQUIPMENT REQUIRED:	
X4 PLASTIC CORNER CAP			0	G	Z	REQUIRED.	
		2-1/4" BOLT	FLAT WASHER	1-1/2" SCREW	WRENCH	PHILLIPS HEAD SCREWDRIVER	

12' DK. CHERRY SHUFFLEBOARD TABLE - NG1214 Spec Sheet



PARTS							
#1&3 NGP2617 108" x 24" x 5.75" 1" MDF	#2 NGP2602 22" x 23.75" x 5.75" 5/8" MDF	#4 NGP2603 6.5" Dia. x 3" ABS/Steel/Rubber	#7 NGP2606 2" Dia. x .75", 9.5 oz. Polished Steel/ABS	#7 NGP2607 2" Dia. x .75", 9.5 oz. Polished Steel/ABS	#8 NGP2608 15" x .875" x 1.5" Wood/Steel	#10&12 NGP2610 .875" Dia. x .875" Wood	
x1 TABLE BODY	↓ ×2	€	۳ ۲4	۳ الم	e-mananananananananananananananananananan	x4 x2	
AND PLAYFIELD12'	LEG PIECE	LEG LEVELER	RED PUCK	BLUE PUCK	MANUAL SCORER		
#13 NGP2620 3.5" x 3.5" x 1.5" ABS Plastic		HARDWARE PACK - NG2604 (sealed in individual numbered poly bags and then bagged as set)					
		# 5 x12	#6 x12	# 9 x4	# 11 x1	ADDITIONAL EQUIPMENT REQUIRED:	
X4 PLASTIC CORNER CAP			0	Q	Z	REQUIRED.	
		2-1/4" BOLT	FLAT WASHER	1-1/2" SCREW	WRENCH	PHILLIPS HEAD SCREWDRIVER	