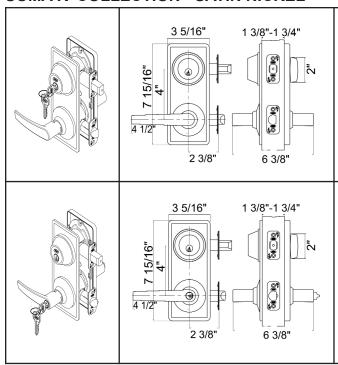
BETTER HOME PROUCTS

INTERCONNECT LOCKSET SPECIFICATIONS

SOMA IV COLLECTION - SATIN NICKEL

ANSI Grade 2. UL Listed 3 Hour Fire Rating



BHP ITEM# IC25415SN - Deadbolt & Passage Set

Door Prep - Crossbore 2 1/8", Edge Bore 1", Latch Face 1" x 2 1/4" **Door Thickness** - 1 3/8" to 1 3/4"

Function - Both levers always free. Deadbolt locked by key or turn button, unlocked by key, by turn botton or by inside lever

Strikes -1 Pc 1" x 2 1/4" radius corner and 1 Pc full lip radius corner for Deadbolt.1 Pc full lip radius corner for Passage

Latches -1 Pc 1" throw radius corner 2 3/8" backset Deadbolt latch and 1 Pc 1/2" throw 2 3/8" backset raduis corner Passage latch Door Handing - Non-Handed

BHP) ITEM# IC25815SN - Deadbolt & Entry Set

Door Prep - Crossbore 2 1/8", Edge Bore 1", Latch Face 1" x 2 1/4" **Door Thickness** - 1 3/8" to 1 3/4"

Function - Lever locked by key or inside push button, unlocked by key or inside lever. Deadbolt locked by key or turn button, unlocked by key, by turn botton or by inside lever. Inside lever always free

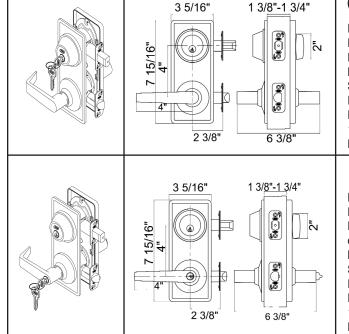
Strikes -1 Pc 1" x 2 1/4" radius corner and 1 Pc full lip radius corner for Deadbolt.1 Pc full lip radius corner for Entry

Latches -1 Pc 1" throw radius corner 2 3/8" backset Deadbolt latch and 1 Pc 1/2" throw radis corner 2 3/8" backset Entry latch

Door Handing - Non-Handed

CANDLESTICK COLLECTION - SATIN NICKEL

ANSI Grade 2. UL Listed 3 Hour Fire Rating



BHP ITEM# IC45415SN - Deadbolt & Passage Set

Door Prep - Crossbore 2 1/8", Edge Bore 1", Latch Face 1" x 2 1/4" **Door Thickness** - 1 3/8" to 1 3/4"

Function - Both levers always free. Deadbolt locked by key or turn button, unlocked by key, by turn botton or by inside lever

Strikes -1 Pc 1" x 2 1/4" radius corner and 1 Pc full lip radius corner for Deadbolt.1 Pc full lip radius corner for Passage

Latches -1 Pc 1" throw radius corner 2 3/8" backset Deadbolt latch and 1 Pc 1/2" throw radis corner 2 3/8" backset Passage latch

Door Handing - Non-Handed

BHP) ITEM# IC45815SN - Deadbolt & Entry Set

Door Prep - Crossbore 2 1/8", Edge Bore 1", Latch Face 1" x 2 1/4" **Door Thickness** - 1 3/8" to 1 3/4"

Function - Lever locked by key or inside push button, unlocked by key or inside lever. Deadbolt locked by key or turn button, unlocked by key, by turn botton or by inside lever. Inside lever always free

Strikes -1 Pc 1" \times 2 1/4" radius corner and 1 Pc full lip radius corner for Deadbolt.1 Pc full lip radius corner for Entry

Latches -1 Pc 1" throw radius corner 2 3/8" backset Deadbolt latch and 1 Pc 1/2" throw radis corner 2 3/8" backset Entry latch

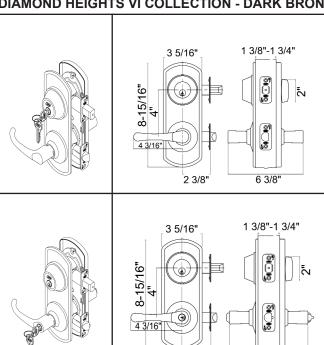
Door Handing - Non-Handed

BETTER HOME PROUCTS

INTERCONNECT LOCKSET SPECIFICATIONS

DIAMOND HEIGHTS IV COLLECTION - SATIN NICKEL DIAMOND HEIGHTS VI COLLECTION - DARK BRONZE

ANSI Grade 2. UL Listed 3 Hour Fire Rating



BHP ITEM# IC56415SN - Deadbolt & Passage Set ITEM# IC06411DB - Deadbolt & Passage Set

Door Prep - Crossbore 2 1/8", Edge Bore 1", Latch Face 1" x 2 1/4" **Door Thickness** - 1 3/8" to 1 3/4"

Function - Both levers always free. Deadbolt locked by key or turn button, unlocked by key, by turn botton or by inside lever

Strikes -1 Pc 1" x 2 1/4" radius corner and 1 Pc full lip radius conner for Deadbolt.1 Pc full lip radius corner for Passage

Latches -1 Pc 1" throw radius corner 2 3/8" backset Deadbolt latch and 1 Pc 1/2" throw 2 3/8" backset radius corner Passage latch

Door Handing - Non-Handed

BHP ITEM# IC56815SN - Deadbolt & Entry Set ITEM# IC06811DB - Deadbolt & Entry Set

Door Prep - Crossbore 2 1/8", Edge Bore 1", Latch Face 1" x 2 1/4" **Door Thickness** - 1 3/8" to 1 3/4"

Function - Lever locked by key or inside push button, unlocked by key or inside lever. Deadbolt locked by key or turn button, unlocked by key, by turn botton or by inside lever. Inside lever always free

Strikes -1 Pc 1" x 2 1/4" radius corner and 1 Pc full lip radius conner for Deadbolt.1 Pc full lip radius corner for Entry

Latches -1 Pc 1" throw radius corner 2 3/8" backset Deadbolt latch and 1 Pc 1/2" throw radis corner 2 3/8" backset Entry latch

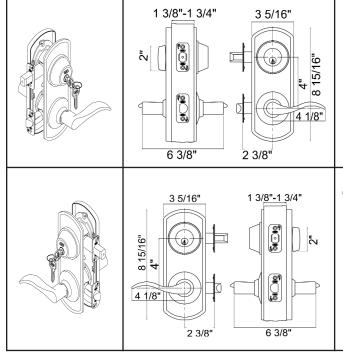
Door Handing - Non-Handed

TWIN PEAKS IV COLLECTION - SATIN NICKEL

2 3/8"

6 3/8"

ANSI Grade 2. UL Listed 3 Hour Fire Rating



BHP ITEM# IC55415SNRT - Deadbolt & Passage Set - Right Hand

Door Prep - Crossbore 2 1/8", Edge Bore 1", Latch Face 1" x 2 1/4" **Door Thickness** - 1 3/8" to 1 3/4"

Function - Both levers always free. Deadbolt locked by key or turn button, unlocked by key, by turn botton or by inside lever

Strikes -1 Pc 1" x 2 1/4" radius corner and 1 Pc full lip radius conner for Deadbolt.1 Pc full lip radius corner for Passage

Latches -1 Pc 1" throw radius corner 2 3/8" backset Deadbolt latch and 1 Pc 1/2" throw radis corner 2 3/8" backset Passage latch

Door Handing - Handed

BHP ITEM# IC55415SNLT - Deadbolt & Passage Set - Left Hand

Door Prep - Crossbore 2 1/8", Edge Bore 1", Latch Face 1" x 2 1/4" **Door Thickness** - 1 3/8" to 1 3/4"

Function - Both levers always free. Deadbolt locked by key or turn button, unlocked by key, by turn botton or by inside lever

Strikes -1 Pc 1" x 2 1/4" radius corner and 1 Pc full lip radius conner for Deadbolt.1 Pc full lip radius corner for Passage

Latches -1 Pc 1" throw radius corner 2 3/8" backset Deadbolt latch and 1 Pc 1/2" throw radis corner 2 3/8" backset Passage latch

Door Handing - Handed