
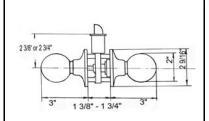
BETTER HOME PRODUCTS

MARINA IV COLLECTION SPECIFICATIONS

10,000 SERIES - BALL KNOB - DULL CHROME





BHP ITEM# 10126DC - Passage Set

Grade III tubular passage set. All metal components

Door Prep - Crossbore 2 1/8", Edge Bore 1", Latch Face 1"x2 1/4"

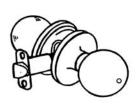
Door Thickness - 1 3/8" to 1 3/4" **Function**: Both sides always free

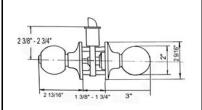
Strike - Full lip radius corner standard. Other options available

Latch - 1/2" throw bolt, 2 3/8" or 2 3/4" backset adjustable. Radius corner

face plate standard. Other options available

Door Handing - Non - handed





BHP ITEM# 10226DC - Privacy Set

Grade III tubular privacy set. All metal components

Door Prep - Crossbore 2 1/8", Edge Bore 1", Latch Face 1"x2 1/4"

Door Thickness - 1 3/8" to 1 3/4"

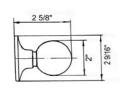
Function - Both sides locked or unlocked by inside center turn-button. Als can be opened by emergency key

Strike - Full lip radius corner standard. Other options available

Latch - 1/2" throw bolt, 2 3/8" or 2 3/4" backset adjustable. Radius corner face plate standard. Other options available

Door Handing - Non - handed





BHP ITEM# 10326DC - Dummy Knob

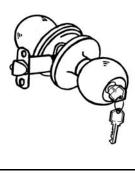
Grade III dummy knob. All metal components

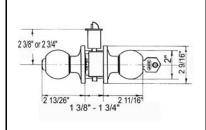
Door Prep - Surface mounted with 2 exposed mounting screws. No door prep needed

Door Thickness - greater than 1"

Function: For doors where only a pull / push is required.

Door Handing - Non - handed





BHP ITEM# 10526DC - Entry Set

Grade III tubular entry set. All metal components

Door Prep - Crossbore 2 1/8", Edge Bore 1", Latch Face 1"x2 1/4"

Door Thickness - 1 3/8" to 1 3/4"

Function: Both sides locked or unlocked by key out side or center turn-

button inside

Cylinder - 5 pins, Kwikset® KW 1 keyway

Strike - Full lip radius corner standard. Other options available

Latch - 1/2" throw dead latch, 2 3/8" or 2 3/4" backset adjustable. Radius

corner face plate standard. Other options available

Door Handing - Non - handed