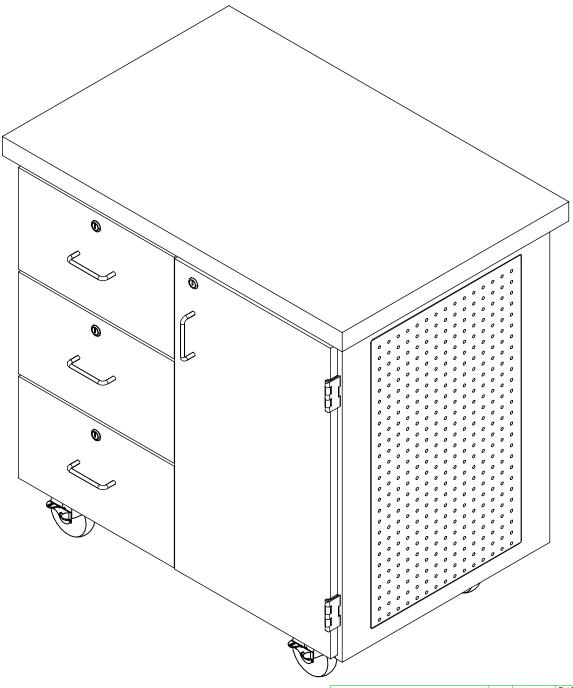
IN HOUSE ASSEMBLY TEMPLATE

MOBILE STORAGE CABINET W/ PEGBOARD

WMSC-3135, WMSC-3735, & WMSC-3735BL SERIES ASSEMBLY INSTRUCTIONS



NOTE:

1. MODEL VIEWS MAY NOT REPRESENT EXACT MODEL PURCHASED

В	UPDATED CASTER STEP	3/7/2024	RJM	1447	
Α	CREATED ASSEMBLY INSTRUCTIONS	11/7/14	EMR	N/A	,
REV.	DESCRIPTION	DATE	NAME	ECN No.	١
	REVISION LEVEL				(

_					
	ALL DIMENSIONS ARE IN INCHES UNLESS NOTED OTHERWISE	DWN BY:	EMR	DATE DWN:	11/7/14
	DECIMALS: .X = ± .030 .XX = ± .020 .XXX = ± .010	APR BY:		DATE APR:	
	$\frac{\text{ANGLES:}}{\text{CABINET SQUARENESS}} = \pm .0625$	APR BY:		DATE APR:	

CONFIDENTIAL:

ALL DESIGN RIGHTS RESERVED

THE INFORMATION, DATA, DESIGN, AND DRAWINGS EMBODIED IN THIS DOCUMENT AND ALL REPRODUCTIONS THEREOF ARE THE EXCLUSIVE PROPERTY OF DIVERSIFIED WOODCRAFTS, INC.

THESE DOCUMENTS ARE SUPPLIED WITH THE UNDERSTANDING THAT THEY WILL NOT BE DISCLOSED TO THIRD PARTIES WITHOUT WRITTEN CONSENT OF DIVERSIFIED WOODCRAFTS, INC. ANY REPRODUCTION IN PART OR WHOLE WITHOUT WRITTEN CONSENT IS SUBJECT TO LEGAL ACTION.



300 South Krueger Street Suring, WI 54174 diversifiedwoodcrafts.com

MOBILE STORAGE CABINET W/ PEGBOARD ASSEMBLY INSTRUCTIONS

DRAWING NUMBER:	SCALE:	SHEET:	REVISION
WMSC SERIES	NTS	1 OF 6	REV E

IN HOUSE ASSEMBLY TEMPLATE

TOOLS REQUIRED

1/2" WRENCH

ADJUSTABLE PLIERS

ASSEMBLY COMPONENTS										
ITEMS INCLUDED	PART #	PART DESCRIPTION	QTY							
CASTERS	100081	CASTER,4IN SWIVEL TOP PLATE, W/BRAKE	4							
CASTER HARDWARE KIT	206509	CASTER, ASSY, HDWRE, 16-SCREW, 16-NUTS	1							
HOOK KIT	229752	HOOK KIT FOR WMSC-3735 QTY: 15	1							

NOTE:

1. TOPS ARE EITHER CHEMGUARD OR MAPLE.

NOTED OTHERWISE	DWN BY:	EMR	DATE DWN:	11/7/14
DECIMALS: .X = ± .030 .XX = ± .020 .XXX = ± .010	APR BY:		DATE APR:	
ANGLES: = ± 1°0' CABINET SQUARENESS = ± .0625	APR BY:		DATE APR:	

CONFIDENTIAL:
ALL DESIGN RIGHTS RESERVED
THE INFORMATION, DATA, DESIGN, AND DRAWINGS EMBODIED
IN THIS DOCUMENT AND ALL REPRODUCTIONS THEREOF ARE
THE EXCLUSIVE PROPERTY OF DIVERSIFIED WOODCRAFTS, INC.

THESE DOCUMENTS ARE SUPPLIED WITH THE UNDERSTANDING THAT THEY WILL NOT BE DISCLOSED TO THIRD PARTIES WITHOUT WRITTEN CONSENT OF DIVERSIFIED WOODCRAFTS, INC. ANY REPRODUCTION IN PART OR WHOLE WITHOUT WRITTEN CONSENT IS SUBJECT TO LEGAL ACTION.

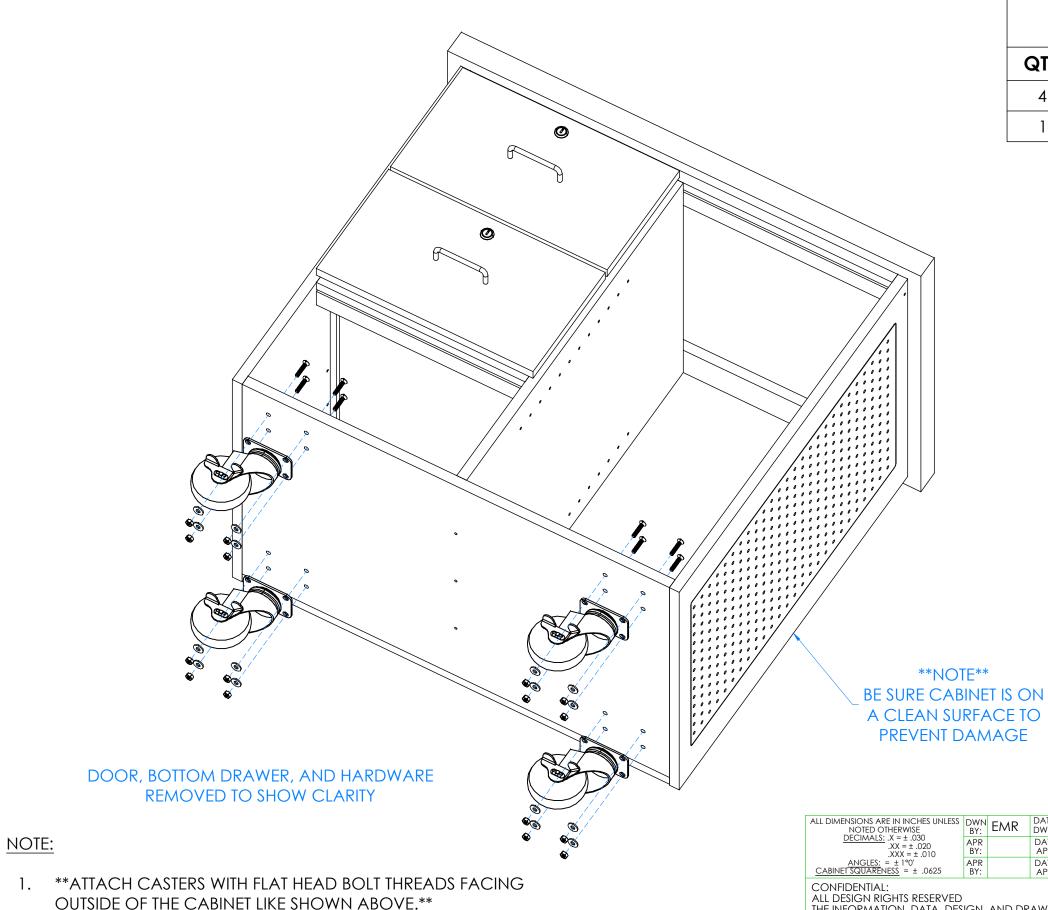


300 South Krueger Street Suring, WI 54174 diversifiedwoodcrafts.com

MOBILE STORAGE CABINET W/ PEGBOARD TOOLS AND ASSEMBLY COMPONENTS

DRAWING NUMBER: SHEET: REVISION: **WMSC SERIES** NTS 2 OF 6 REV B

В	UPDATED CASTER STEP	3/7/2024	RJM	1447
Α	CREATED ASSEMBLY INSTRUCTIONS	11/7/14	EMR	N/A
REV.	DESCRIPTION	DATE	NAME	ECN No
	DEVISION LEVEL			



UPDATED CASTER STEP

CREATED ASSEMBLY INSTRUCTIONS

REVISION LEVEL

Α

REV.

IN HOUSE ASSEMBLY TEMPLATE

HARDWARE REQUIRED FOR STEP											
QTY	DESCRIPTION	PART NUMBER									
4	CASTERS	100081									
1	CASTER HARDWARE KIT	206509									

STEP 1:

- a. LAY CABINET ON ITS BACK.
- b. ATTACH CASTERS FROM INSIDE THE CABINET USING PROVIDED HARDWARE LISTED ABOVE. **SEE NOTE**

DATE DWN: 11/7/14 DATE APR:

3/7/2024 RJM 1447

11/7/14 EMR N/A

ALL DESIGN RIGHTS RESERVED

THE INFORMATION, DATA, DESIGN, AND DRAWINGS EMBODIED
IN THIS DOCUMENT AND ALL REPRODUCTIONS THEREOF ARE
THE EXCLUSIVE PROPERTY OF DIVERSIFIED WOODCRAFTS, INC.

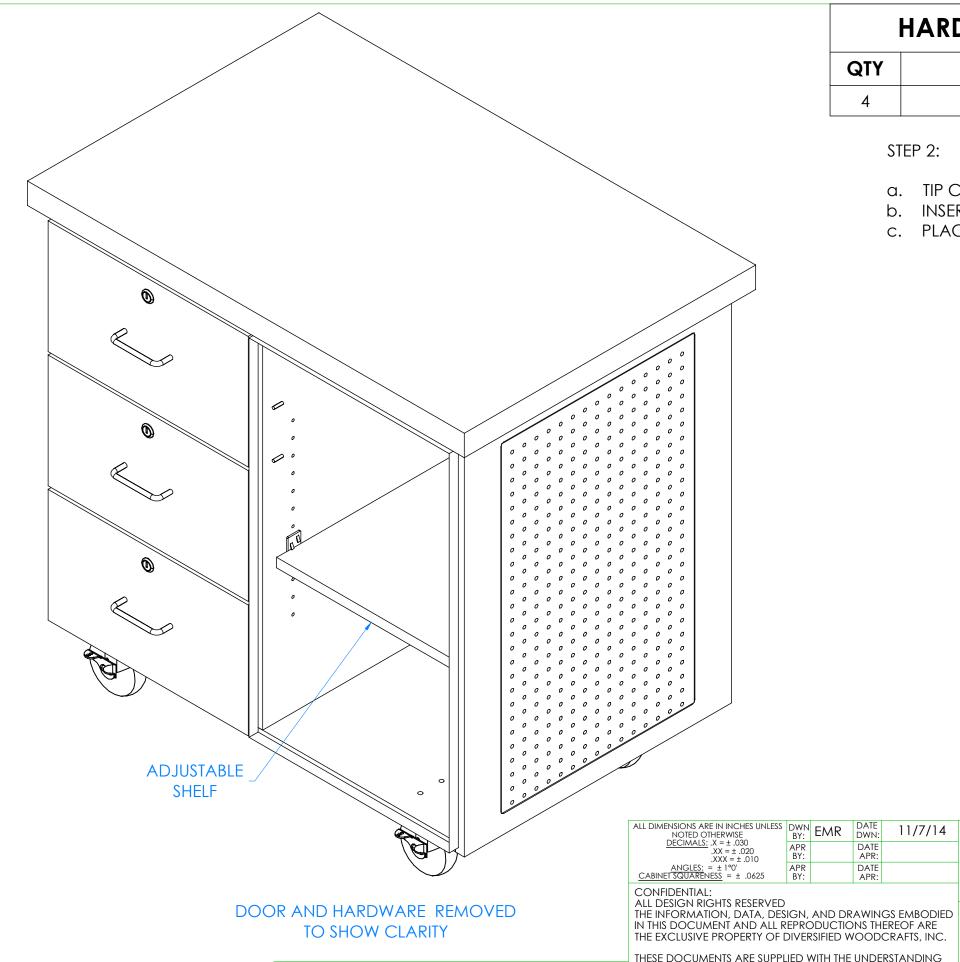
THESE DOCUMENTS ARE SUPPLIED WITH THE UNDERSTANDING THAT THEY WILL NOT BE DISCLOSED TO THIRD PARTIES WITHOUT WRITTEN CONSENT OF DIVERSIFIED WOODCRAFTS, INC. ANY REPRODUCTION IN PART OR WHOLE WITHOUT WRITTEN DATE NAME ECN No. CONSENT IS SUBJECT TO LEGAL ACTION.



300 South Krueger Street Suring, WI 54174 diversifiedwoodcrafts.com

MOBILE STORAGE CABINET W/ PEGBOARD ASSEMBLY INSTRUCTIONS

DRAWING NUMBER: REVISION: **WMSC SERIES** 3 OF 6 REV B



	HARDWARE REQUIRED F	OR STEP
QTY	DESCRIPTION	PART NUMBER
4	SHELF CLIPS	100027

STEP 2:

- a. TIP CABINET UP.
- INSERT SHELF CLIPS IN DESIRED LOCATION.
- c. PLACE SHELF ON CLIPS, MAKING SURE IT IS LEVEL.

NOTE:

IN HOUSE ASSEMBLY TEMPLATE

1.

В	UPDATED CASTER STEP	3/7/2024	RJM	1447	T
Α	CREATED ASSEMBLY INSTRUCTIONS	11/7/14	EMR	N/A	٧
REV.	DESCRIPTION	DATE	NAME	ECN No.	R
	REVISION LEVEL				C

ALL DIMENSIONS ARE IN INCHES UNLESS NOTED OTHERWISE	DWN BY:	EMR	DATE DWN:	11/7/14
<u>DECIMALS:</u> .X = ± .030 .XX = ± .020 .XXX = ± .010	APR BY:		DATE APR:	
$\frac{\text{ANGLES:}}{\text{CABINET SQUARENESS}} = \pm .0625$	APR BY:		DATE APR:	

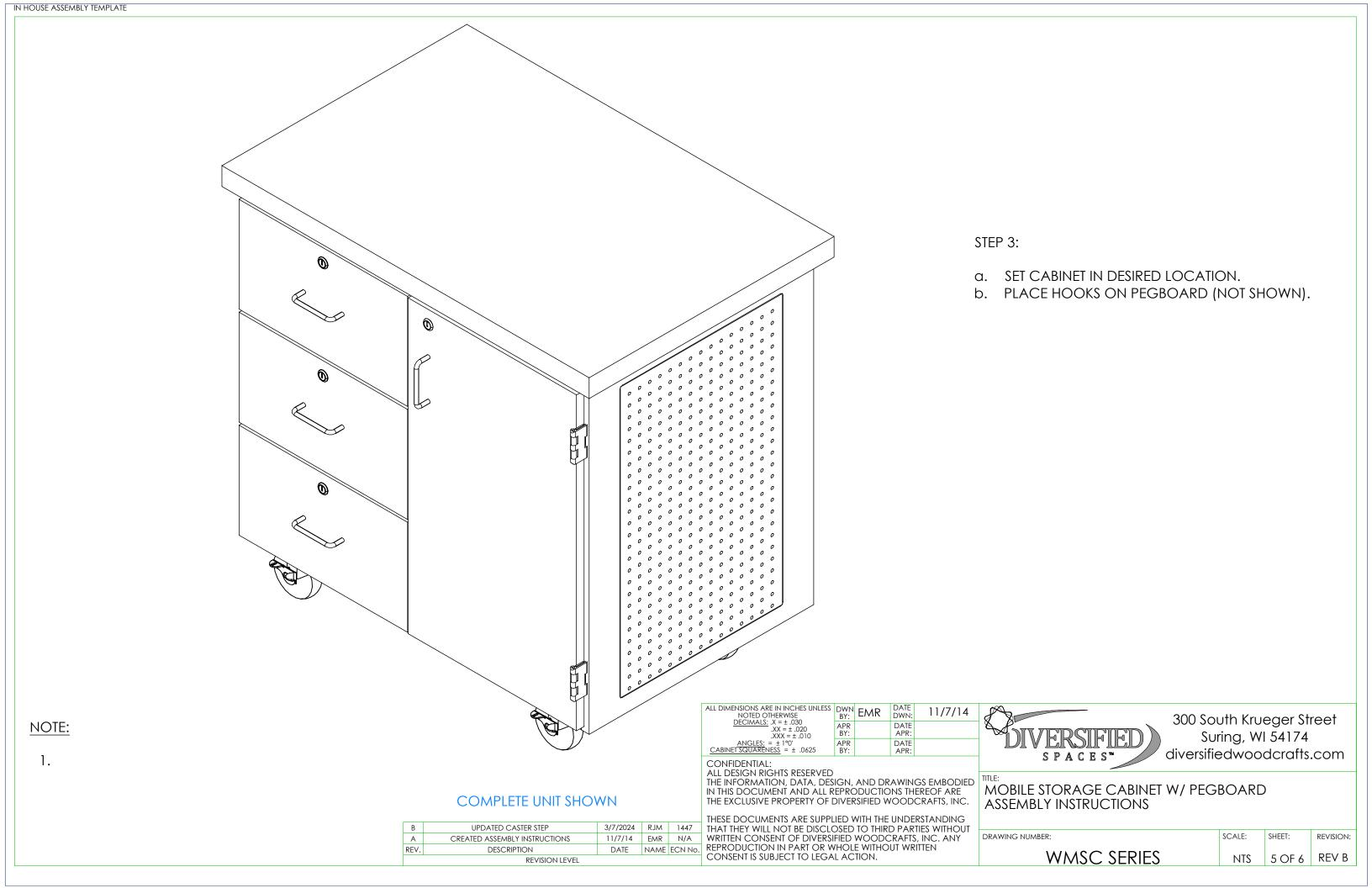
THESE DOCUMENTS ARE SUPPLIED WITH THE UNDERSTANDING THAT THEY WILL NOT BE DISCLOSED TO THIRD PARTIES WITHOUT WRITTEN CONSENT OF DIVERSIFIED WOODCRAFTS, INC. ANY REPRODUCTION IN PART OR WHOLE WITHOUT WRITTEN CONSENT IS SUBJECT TO LEGAL ACTION.



300 South Krueger Street Suring, WI 54174 diversifiedwoodcrafts.com

MOBILE STORAGE CABINET W/ PEGBOARD ASSEMBLY INSTRUCTIONS

DRAWING NUMBER:	SCALE:	SHEET:	REVISIOI
WMSC SERIES	NTS	4 OF 6	REV I





PRODUCT

Butcher Block (Varnished Tops) Maintenance & Repair

SPILLS

- Be sure any spills are cleaned up immediately. Excessive moisture and certain chemicals allowed to stand on a finished surface can cause damage.
- . Clean spills or soiled areas with a damp cloth and dry thoroughly.
- Periodically, apply a coat of spray wax, paste wax, or lemon oil to finished surface. This will
 enhance and protect the finish and insure a moisture barrier is intact in the event the finish
 becomes scratched or worn.

SCRATCHES & DENTS

- Minor scratches and dents can be easily repaired by rubbing the affected area with steel wool or fine grit (#220) sandpaper. Remember, when rubbing or sanding always sand with the grain of the wood. Feather edges of repair in to the surrounding area. Remove all dust and residue and apply a coat of clear lacquer type finish or paint. Clear lacquer type finish can be purchased at most paint or hardware stores. Small cans of touch-up paint are available form your dealer or representative. Paint colors can easily be matched at most paint stores. Confine touch-up only to the area that was sanded. Remember, follow manufacturing directions on product label when refinishing.
- Major scratches and gouges where large portions of wood have been removed or damaged should be handled by a professional experienced in furniture repair with the proper tools and equipment.

MINERAL STREAKS

 Mineral Streaks-Natural Coloring of wood due to mineral deposits in the tree. Repair is not required and will add to the individuality of your table. Sizes can range up to a 1/4" wide and up to 3" in length.

HUMIDITY GUIDELINES

Your Butcher Block was kiln-dried to an initial moisture content of 7.6%. In order to maintain the beauty and integrity of your Butcher Block, it is recommended that special care be taken to keep the relative humidity and temperature within your home or warehouse in the highlighted range. This will limit the amount of expansion and contraction in your natural wood product and minimize the risk of environmental damage.

- Environment Acclimation: Environmental damage does not constitute defective product. Allowing your
 Butcher Block to acclimate to the environment for at least 72 hours prior to Installation, following
 recommended installation practices that allow your Butcher Block to move with the conditions and
 controlling the environment itself are all key factors that determine the life of your product.
- Temperature Changes: It is important to note that as winter temperatures drop, so does relative
 humidity in the air. The heaters come on which further dries the air. Keeping the area humidified to an
 acceptable level usually becomes necessary during the winter months. The opposite is true in spring
 and summer as humidity rises, dehumidifiers and air conditioners become the method of control.

	RELATIVE HUMIDITY %																		
		5	10	15	20	25	30	35	40	45	50	55	60	65	70	75	80	85	90
_	30	1.4	2.6	3.7	4.6	5.5	6.3	7.1	7.8	8.7	9.5	10.4	11.3	12.4	13.5	14.9	17	18.5	21
Æ	40	1.4	2.6	3.7	4.6	5.5	6.3	7.1	7.8	8.7	9.5	10.4	11.3	12.4	13.5	14.9	17	18.5	21
URE	50	1.4	2.6	3.6	4.6	5.5	6.3	7.1	7.9	8.7	9.5	10.3	11.2	12.3	13.4	14.8	16	18.4	20.9
ATU	60	1.3	2.5	3.6	4.6	5.4	6.2	7	7.8	8.6	9.4	10.2	11.1	12.1	13.3	14.6	16	18.2	20.7
ĘR/	70	1.3	2.5	3.5	4.5	5.4	6.2	6.9	7.7	8.5	9.2	10.1	11	12	13.1	14.4	16	17.9	20.5
₩.	80	1.3	2.4	3.5	4.4	5.3	6.1	6.8	7.6	8.3	9.1	9.9	10.8	11.7	12.9	14.2	16	17.7	20.2
Ē	90	1.2	2.3	3.4	4.3	5.1	5.9	6.7	7.4	8.1	8.9	9.7	10.5	11.85	12.6	13.9	15	17.3	19.8
	100	1.2	2.3	3.3	4.2	5	5.8	6.5	7.2	7.9	8.7	9.5	10.3	11.2	12.3	13.6	15	17	19.5

Example: If conditions in a warehouse are 60% relative humidity at 50 degrees. Fahrenheit Dry wood will pick up moisture until 11.2% is reached, regardless of wood species and initial moisture content.