

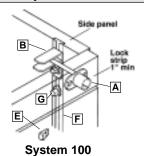
## Single Pedestal Gang Locks

Lock bar clip

Cylinder body

Lock bar clip

## Mulitple Drawer - Front Top Rail Mount





**A TLCB 100** 

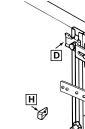
**B** TLLC 100


**C TLCB 150** 

**□** TLLC 150







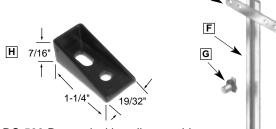


Multiple Drawer - Side Mount

G System 150

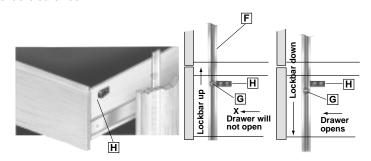
These (above) single pedestal 3 drawer plus gang locks use the same cabinet mechanism to lock the drawers. The keying mechanism itself varies to accommodate sidemount or front mount (at right)

- E TLLR-100 lockbar retainer holds the lockbar in its groove when drawer slides alone are not sufficient.
- F TLLB 24" or 48" lock bar can move up or down 1/2" in dado allowing or preventing drawer movement.
- GTLAP-037 %" adjustable pins are easily installed or moved to any position along the length of the lockbar.



TLDC-500 Drawer locking clips provides a strong, rigid lock that fits easily within the standard ½" drawer slide clearance.

TLDC-500 drawer locking clips provide the preferred method of locking drawers. When used with the AP-037 %" adjustable pin, a strong, rigid lock is provided that fits easily within the standard ½" drawer slide clearance.



- **E TLLR 100** Lock bar retainer (1 per pedestal)
- F TLLB 240 24" lock bar 11/6" W x 5/2"D (1 per pedestal)
- F TLLB 480 48" lock bar 11/46" W x 5/22"D (1 per pedestal)
- G TLAP 037 3/8" adjustable pin (1 per drawer)
- HTLDC 500 Drawer locking clip (1 per drawer)

