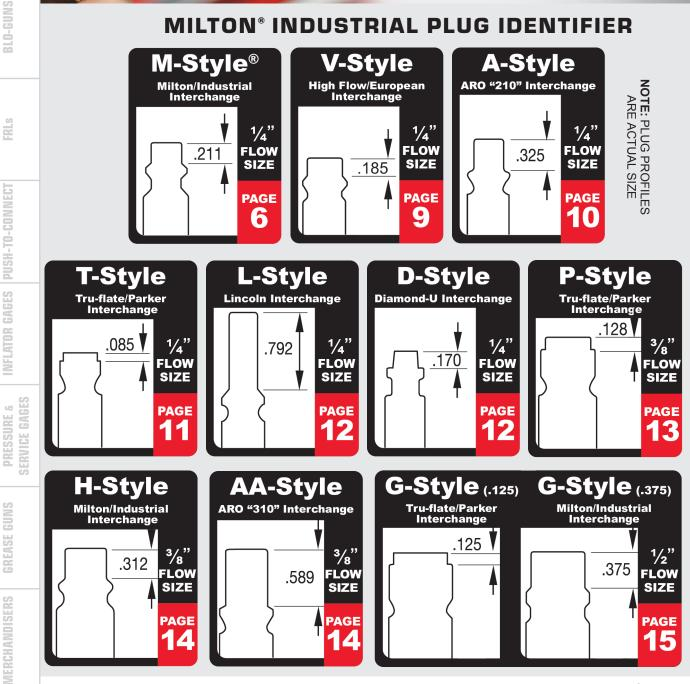


# AIR COUPLERS & PLUGS

#### **COUPLER/PLUG STYLES**

- Milton<sup>®</sup> offers 11 different automotive & industrial styles
- · Most styles are not interchangeable. However, couplers & plugs within the same style, from most manufacturers, will work together
- Milton<sup>®</sup> s "Match-Up System" ensures that all couplers and plugs with the same letter code can be used together regardless of thread size
- Milton<sup>®</sup>'s 3-way couplers (page 5) simplify the process by working with A, M<sup>®</sup> & T style plugs
- Milton<sup>®</sup>'s 5 in ONE<sup>TM</sup> universal couplers (page 4) are the ultimate in versatility. They securely connect with A, M<sup>®</sup>, T, V & L style plugs
- · Couplers & plugs are not D.O.T. certified

## **MILTON® INDUSTRIAL PLUG IDENTIFIER**





WARNING: FOR USE WITH COMPRESSED SHOP AIR ONLY. NOT FOR BREATHABLE AIR USE

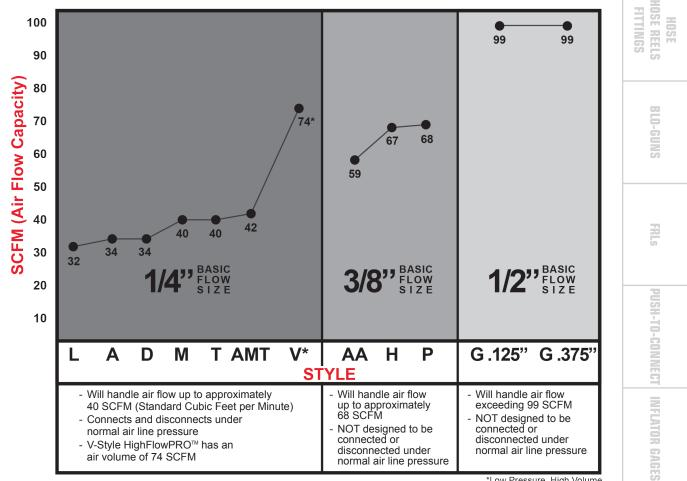
HOSE REELS

HOSE

# COUPLERS & PLUGS

### **AIR HANDLING CAPACITY**

- · Basic Flow Size defines the air flow capacity
- · Please do not confuse Basic Flow Size with Thread Size
- · Thread Size is not directly related to air flow capacity in any way



\*Low Pressure, High Volume

# SERVICE GAGES PRESSURE &

**DEFINITION OF TERMS** 

#### **DRAG GUARD**



Protects couplers from accidental disconnection

#### **PUSH-TYPE**



Eliminates need to retract coupler sleeve to connect. Convenient and time saving option

#### **PUSH-ON & LOCK**

Push cut hose onto hose barb. Locks hose in place. Only for use with Push-on & Lock hose on page 24

#### **RE-CAP**

Recap plugs screw directly onto tire valves to allow for direct coupler connection and faster pressurization

INDUSTRIAL

WARNING: FOR USE WITH COMPRESSED SHOP AIR ONLY. NOT FOR BREATHABLE AIR USE

**MERCHANDISERS** 

# **COUPLERS & PLUGS** HIGH FLOW/EUROPEAN HIGHFLOW PRO 2-pc V-Style HIGHFLOWPRO™ Hi-Flow Coupler/Plug Kit Max inlet pressure: 300 PSI Air flow: 74 SCFM HOSE REELS



Boxed

Part No.

775

776

776-4

776-6

Bulk

Part No.

775BK

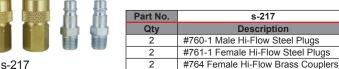
776BK

Retail

Part No.

s-775

s-776



Part No.

Qty

1

6-pc V-Style HIGHFLOWPRO™ Hi-Flow Coupler/Plug Kit



Body

Case

Hardened

Plated Steel

SEE PG. 24 FOR PUSH-ON & LOCK HOSE

#### **A-STYLE ARO "210" INTERCHANGE**

s-216

- 1/4" basic flow size
- 2 locking rod connection
- · A-Style couplers are push type for quicker connection
- · A-Style couplers are steel, plated to resist rust
- · A-Style plugs are case hardened steel, plated to resist rust



Allower //		
775	776	776-4

#### A-Style Plugs



Daviad	Bulk	Detell	Den		Due due t One	
Boxed Part No.	Part No.	Retail Part No.	Per Card	NPT (in)	Product Spe Connection	cs Feature
777	777BK	s-777	2	1/4"	Male	
778	778BK	s-778	2	1/4	Female	Case
777-4	777-4BK				1/4" ID Hose Barb	Hardened
777-6					3/8" ID Hose Barb	
1777-6					3/8" ID Push-on & Lock Hose Barb	

1/4"



Kit	Kit includes (qty):			
Part No.	#775	#777	#778	
s-213	1	3	1	
s-772	1	1		
s-775-4	4			



WARNING: FOR USE WITH COMPRESSED SHOP AIR ONLY. NOT FOR BREATHABLE AIR USE

NDUSTRIA

- Maximum inlet pressure: 300 PSI

NPT (in) Connection

Female

Male

1/4" ID Hose Barb

3/8" ID Hose Bart

- Maximum temperature: 250°F
- · Air flow: 34 SCFM
- · Seals: Buna-N

Per

Card

1

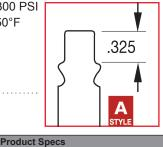
1

s-216

Description

#764 Female Hi-Flow Brass Coupler

#760-1 Male Hi-Flow Steel Plug



Feature

Push-Type

Sleeve

Case

Hardened

Plated Steel

FITTINGS

HOSE

**BLO-GUNS** 

FRLs

SERVICE GAGES **PRESSURE** &

*VIERCHANDISERS* 

A-STYLE ARO "210"

1/4"

NPT

STYLE