COUPLERS PLUGS AM/GROOVE

HOSE REELS FITTINGS

BLO-GUNS

FBLs

PUSH-TO-CONNECT

INFLATOR GAGES

PRESSURE & SERVICE GAGES

GREASE GUNS

MERCHANDISERS



AIR COUPLERS & PLUGS

COUPLER/PLUG STYLES

- Milton® offers 11 different automotive & industrial styles
- Most styles are not interchangeable. However, couplers & plugs within the same style, from most manufacturers, will work together
- Milton®'s "Match-Up System" ensures that all couplers and plugs with the same letter code can be used together regardless of thread size
- Milton®'s 3-way couplers (page 5) simplify the process by working with A, M® & T style plugs
- Milton®'s 5 in ONETM universal couplers (page 4) are the ultimate in versatility. They securely connect with A, M®, T, V & L style plugs
- · Couplers & plugs are not D.O.T. certified

MILTON® INDUSTRIAL PLUG IDENTIFIER






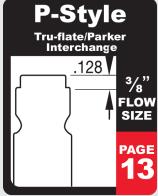



NOTE: PLUG PROFILES ARE ACTUAL SIZE



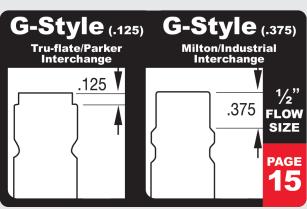










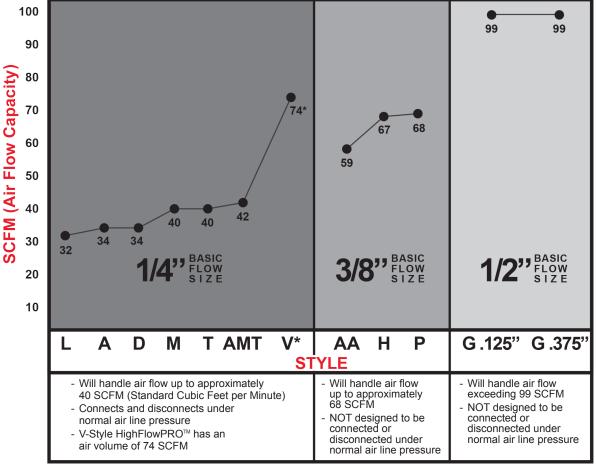


WARNING: FOR USE WITH COMPRESSED SHOP AIR ONLY. NOT FOR BREATHABLE AIR USE



AIR HANDLING CAPACITY

- · Basic Flow Size defines the air flow capacity
- · Please do not confuse Basic Flow Size with Thread Size
- · Thread Size is not directly related to air flow capacity in any way



*Low Pressure, High Volume

DEFINITION OF TERMS

DRAG GUARD



Protects couplers from accidental disconnection

PUSH-TYPE



Eliminates need to retract coupler sleeve to connect. Convenient and time saving option

PUSH-ON & LOCK

Push cut hose onto hose barb. Locks hose in place. Only for use with Push-on & Lock hose on page 24

RE-CAP

Recap plugs screw directly onto tire valves to allow for direct coupler connection and faster pressurization



HOSE REELS FITTINGS

PUSH-TO-CONNECT

EEs

INFLATOR GAGES

SERVICE GAGES PRESSURE &

GREASE GUNS

L-STYLE LINCOLN INTERCHANGE

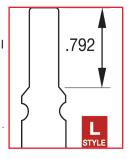
- 1/4" basic flow size
- · 3 ball bearing connection
- · L-Style couplers are push type for quicker connection
- · L-Style couplers are steel, plated to resist rust
- L-Style plugs are case hardened steel, plated to resist rust

Maximum inlet pressure: 300 PSI

• Maximum temperature: 250°F

· Air flow: 32 SCFM

· Seals: Buna-N



L-Style Couplers





Boxed	Bulk	Retail	Per	Product Specs			
Part No.	Part No.	Part No.	Card	NPT (in)	Connection	Body	Sleeve Release
790	790BK	s-790	1	1/4"	Female	Plated Steel	Push-Type
794		s-794	1	1/4	Male	Plated Steel	Push-Type

L-Style Plugs



Boxed	Bulk	Retail	Per	Product Specs		
Part No.	Part No.	Part No.	Card	NPT (in)	Connection	Material
791	791BK	s-791	2	1/4"	Male	Case Hardened
792	792BK	s-792	2	1/4	Female	Plated Steel

D-STYLE DIAMOND-U INTERCHANGE

- 1/4" basic flow size
- 3 ball bearing connection
- · D-Style couplers are steel, plated to resist rust
- D-Style plugs are case hardened steel, plated to resist rust Seals: Buna-N

DIAMOND-U

- · Maximum inlet pressure: 300 PSI
- Maximum temperature: 250°F
- · Air flow: 34 SCFM

D-Style Couplers





Boxed	Product Specs			
Part No.	NPT (in)	Connection	Body	
795	1/4"	Female	Plated Steel	
796	1/4	Male	Plated Steel	

D-Style Plugs



Boxed		s	
Part No.	NPT (in)	Connection	Body
797	1/4"	Male	Case Hardened
798	1/4	Female	Plated Steel
797	1/4"	Male	Case Harde

WARNING: FOR USE WITH COMPRESSED SHOP AIR ONLY. NOT FOR BREATHABLE AIR USE

